

MPEG4 h.264 AVC compatible Decoder & IPTV Receiver with HDMI/VGA/CVBS-Out



h.264 AVC compatible Decoder & IP Receiver

- Inputs: 1x UHD/HD/SD in h.264 compatible streams like from our Encoders (no MPEG2 support)
- Outputs HDMI, CVBS, VGA in parallel
- Stereo Audio embedded decoding of AAC and MP1L2, external Audio Output (3.5mm Stereo)
- FHD Resolution 1080p, 720p.... no interlaced
- IP Input: RTSP, UDP/RTP, HTTP, HLS, FLV, RTMPs
- Reception of Video Camera UHD/HD streams and other source content over LAN or WAN
- Inserting of Text, Logos and scrolling Text as Overlays
- Video-over IP applications (Signal distribution)
- Digital Signage applications
- Video conferencing, Camera streaming
- IPTV on LAN applications, Corporate IPTV for Broadcasters
- Monitoring up to 4 streams on one TV picture (4xMosaic)
- Remote management by an inbuilt Webserver-Interface

BLANKOM HDD-264 decoder serves the distribution of FullHD and SD TV/Video content through IP networks in digital quality.

The live Video can be received by this decoder as an IP stream and displays it on to standard TV sets. Monitoring of 4 Streams in parallel on 1 TV set by a mosaic feature

BLANKOM HDD-264

IPTV Decoder is designed for TV signal reception in excellent quality over LAN and WAN.

The h.264 compatible compression technology features low-latency and low bit rates for IPTV system reception. The high-efficient decoding chip saves bandwidth cost through all its resolution range.

Reception of SD & HD TV channels through the IPTV/OTT network using state-of-art IP technology from almost any kind of video input.

Either 1 Stream in FullHD or for Monitoring up to 4 streams on one TV output as Mosaic picture can be displayed.

Excellent video and audio quality.


High reliability. Web-Interface.

No regular service and maintenance need during operation.





Application Example



Example output of 4 different encoded streams with Text overlays inserted by the encoders & the decoder





Technical Specifications:

Function	h.264 (MPEG4 compatibel) Decoder and 4 pic Mosaic-viewer
SYSTEM	Embedded HiLinux System, stable and effective, 24/7 stability
INPUT	RJ45 GbEthernet up to 4 Streams (Mosaic), management by web browser, firmware upgrade by web
Protocol	HTTP / HLS / FLV / RTSP / RTMP* / UDP/RTP (Unicast/Multicast)
Data Rates	100 kbps – 32 Mbps per stream*
Resolution max:	1080p60, 720p and below to SD formats
Video Decoder	h.264 (AVC) in max. 1080p60, JPEG/MJPEG CBR or VBR baseline /main /high profile decoding
Audio Decoder	STEREO AAC/AAC++/MP3/MP2 G711A&U
Audio sample rates	8000//48000Hz
OSD	4 Logo (bmp's with or w/o transparent color) and Text Insertion as transparent overlays
Picture adjust	Brightness, Hue, Saturation, Contrast*
Profiles	H.264/AVC High/Main/Baseline Profile L4.2
Audio output	HDMI embedded Audio in 48KHz (And additional 3.5mm Stereo jack out for CVBS)
HDMI-max out format	1080P@60/1080I@60/1080P@50/1080I@50 1080P30/1080P25/720P60/720P50/576P50&25/480P60 fps etc
CVBS Output	PAL 720x576 & NTSC 720x480
VGA-Out	1080P@60/1080I@60/1080P@50/1080I@50 1080P30/1080P25/720P60/720P50/576P50/480P60 fps etc
Maximum decoding Datarate's @ HDMI	1 Picture stream output: 1080@60fps @32mbps
Up to 4 Input streams for Mosaic picture:	1-1080p@60fps bitrate can be up to 32mbps 2-1080p@60fps@10mbps max. for each stream 3-1080p@50fps@10mbps max. for each stream 4-1080p@30fps@20mbps max. for each stream
Relative Humidity	5% to 90% non-condensing
Storage temperature	-20° to 80°C
Operating temperature	-10° to 70°C
Power supply	5-12V DC, 1A
Dimensions	155x120x30mm
Weight	266 g / incl. Package and PSU: 0,7kg
Consumption	5-10W

Companion products:

- HDE-275/Q 4x-Encoder 4K/HDMI compatible to IP Streaming
- HDE-264/265 and SDE-265 boxed encoder series
- EMU-Encoder Streamer series
- IGA-4400 / IGA-824 IP Stream Gateways/Converters
- BTR-6000 Transcoder

^{*)} subject to change w/o further notice and depending on versions

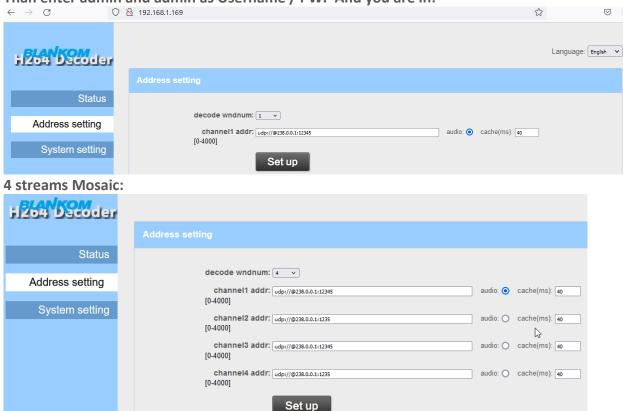


Quickstart:

Default IP address = 192.168.1.169

Please set your computer in the same range, open the webbrowser and insert its address.

Than enter admin and admin as Username / PW. And you are in:



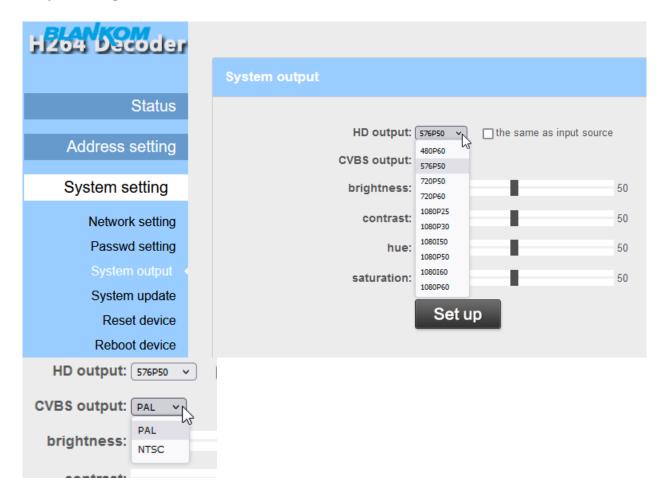
Only 1 Audio can be selected to output processing.

IP-Settings:

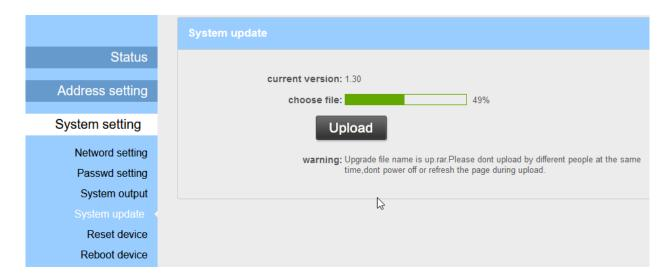




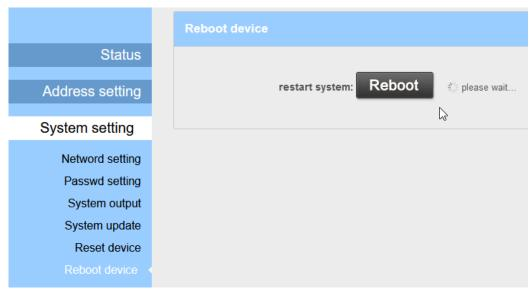
Output settings:



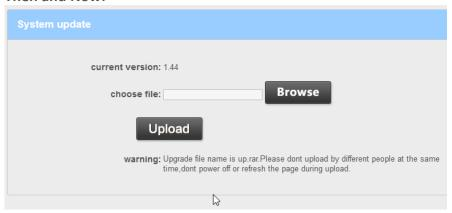
Updating: Select the proper sub-menu and chose the up.rar file for your decoder:







Then and Now:



Reset: sets it back to facrtory defaults, Reboot: do not need to be explained?